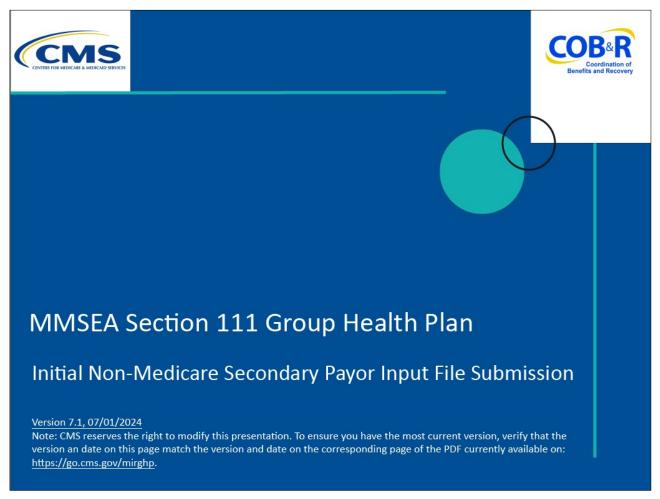
Initial Non-MSP Input File Submission





Slide notes

Welcome to the Initial Non-Medicare Secondary Payer (MSP) Input File Submission training course.

Slide 2 of 11 - Disclaimer

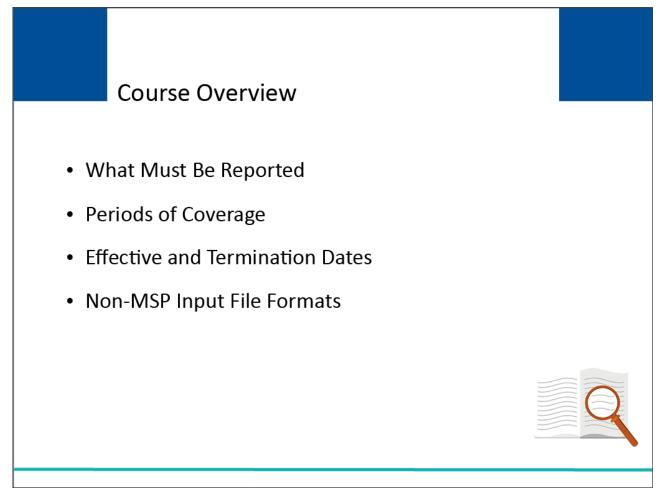
Disclaimer

While all information in this document is believed to be correct at the time of writing, this Computer Based Training (CBT) is for educational purposes only and does not constitute official Centers for Medicare and Medicaid Services (CMS) instructions for the MMSEA Section 111 implementation. All affected entities are responsible for following the instructions found at the following link: <u>https://go.cms.gov/mirghp</u>.

Slide notes

While all information in this document is believed to be correct at the time of writing, this Computer Based Training (CBT) is for educational purposes only and does not constitute official Centers for Medicare and Medicaid Services (CMS) instructions for the MMSEA Section 111 implementation. All affected entities are responsible for following the instructions found at the following link: <u>CMS GHP</u> <u>Section 111</u>.

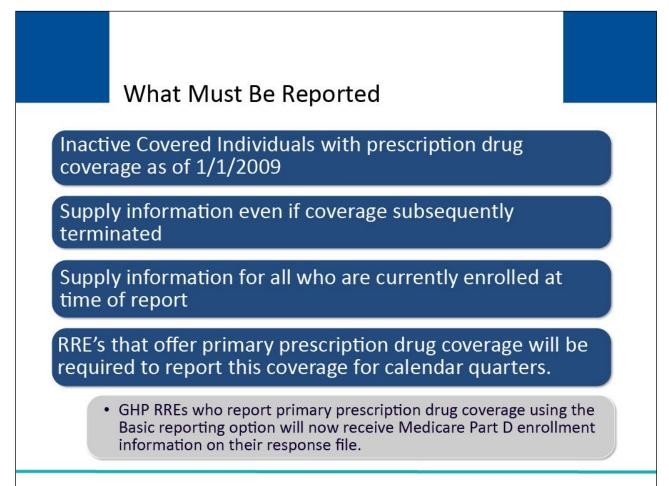
Slide 3 of 11 - Course Overview



Slide notes

The Initial Non-MSP Input File module provides information on what must be reported on the initial Non-MSP Input File, periods of coverage, Effective and Termination Dates, as well as the Non-MSP Input File Formats.

Slide 4 of 11 - What Must Be Reported



Slide notes

To begin reporting for Section 111, you must create and send a file for all Inactive Covered Individuals who were enrolled in your plan as of January 1, 2009, and subsequent, for whom you provided prescription drug coverage that may be secondary to Medicare. Information must be supplied for individuals who had active coverage at that time, even if it has since been terminated.

Information must be supplied for individuals who have enrolled in your plan(s) subsequent to January 1, 2009, even if their coverage has since been terminated.

Information must also be supplied for individuals who are currently enrolled at the time of the report. Supplemental drug coverage information is reported on D records in the Non-MSP File.

When submitting D record on Non-MSP Input files, the Insurer Name must also be provided. As a result, a new SP25 Error Code has been added.

Since S records may convert to D records, this error may also occur if the S record is missing or does not include the Insurer Name during the conversion.

The use of S and N records is optional. N records may be submitted for any Covered or Inactive Covered Individual on your initial file for whom you wish to query Medicare coverage information.

S records for reporting retiree files to the Retiree Drug Subsidy (RDS) Center are covered in a later course.

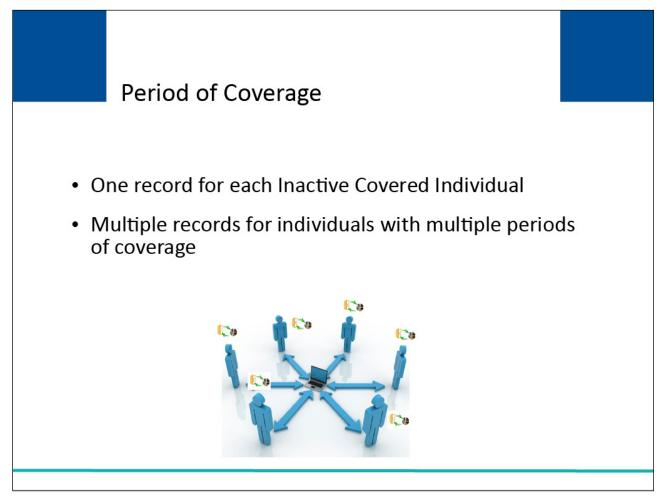
RRE's that offer primary prescription drug coverage will be required to report this coverage for calendar quarters.

Which means, GHP RREs reporting primary prescription drug coverage using the Basic reporting option will now receive Medicare Part D enrollment information on their response file.

Note: For Section 111, GHP RREs that offer primary prescription drug coverage and opt in to receive.

unsolicited alerts from the S111 portal will now receive information for drug coverage types U, V, W, X, Y, Z, 4, 5, and 6 in the Unsolicited MSP Response File Detail Record.

Slide 5 of 11 - Period of Coverage

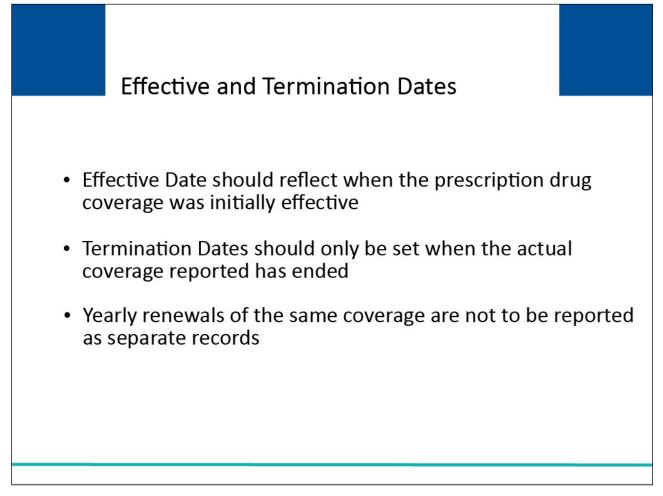


Slide notes

One supplemental drug coverage record is to be supplied for each individual who qualifies as an Inactive Covered Individual including the subscriber, the subscriber's spouse, and every other subscriber dependent that fits the definition of an Inactive Covered Individual having prescription drug coverage under your plan.

If an individual had multiple periods of prescription drug coverage during this timeframe, multiple records must be submitted with the applicable Effective and Termination (end) Dates in Fields 10 and 11.

Slide 6 of 11 - Effective and Termination Dates



Slide notes

The Effective Date should reflect when the prescription drug coverage was initially effective, even if that occurred prior to January 1, 2009.

If the coverage is current and open at the time of the report, the record should reflect an open-ended coverage by putting zeroes in the Termination Date (Field 11).

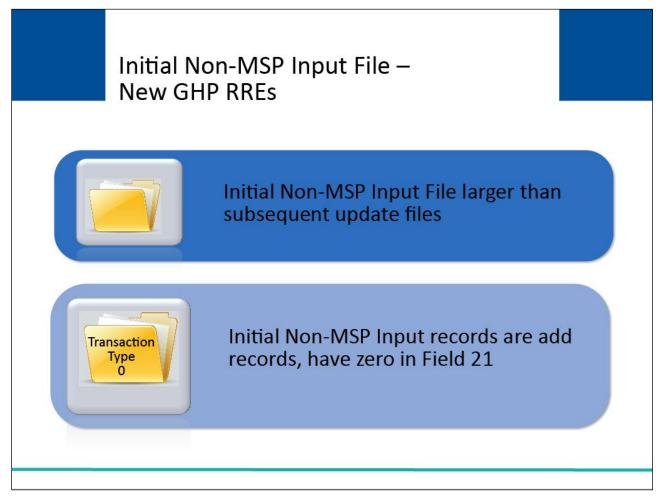
It is important to note that Termination Dates should only be set when the actual coverage reported has ended. Yearly renewals of the same coverage are not to be reported as separate records.

If the coverage remains the same from year to year, a new record does not need to be reported since the previous report should have had an open-ended Termination Date.

Effective and Termination Dates do not apply to N query records.

Note: Because prospective Medicare entitlement records can have effective dates up to three months in the future, the Medicare Secondary Payer (MSP) Effective Date field will now accept dates up to three months in the future without rejection.

Slide 7 of 11 - Initial Non-MSP Input File – New GHP RREs



Slide notes

Your initial Non-MSP Input File will be larger than your subsequent update files since it will contain D records for the entire population

of your Inactive Covered Individuals for whom you must report. All records on your initial file will be add records and have a value of zero (0) in the Transaction Type (Field 21).

You may submit your initial Non-MSP Input File at any time during the first quarter you go live with production data, as long as testing has been successfully completed.

Slide 8 of 11 - Non-MSP File Format

Non-N	/ISP File Format	
	Non-MSP Input File	
	Header for N/D Record File	
	N Detail Record	
	D Detail Record	
	D Detail Record	
	D Detail Record	
	Trailer Record for N/D Record File	
	Header Record for RDS Application 1	
	S Detail Record	
	S Detail Record	
	Trailer Record for RDS Application 1	
	Header Record for RDS Application 2	
	S Detail Record	
	S Detail Record	
	S Detail Record	
	Trailer Record for RDS Application 2	

Slide notes

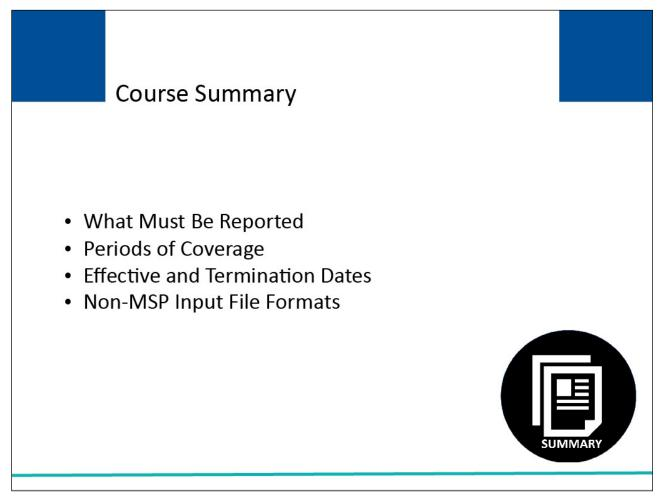
The Non-MSP File is comprised of a header record, followed by detail records, ending in a trailer record.

N and D records can be mixed together on one file between the same header and trailer records. S records must be submitted on their own logical files with their own header and trailers.

S records cannot be mixed in the same logical file as N/D records. The submission of S records for RDS retiree files is addressed in the RDS File Submission course.

The Benefits Coordination & Recovery Center (BCRC) will generate a response file for your initial Non-MSP Input File submission within 14 days of receipt.

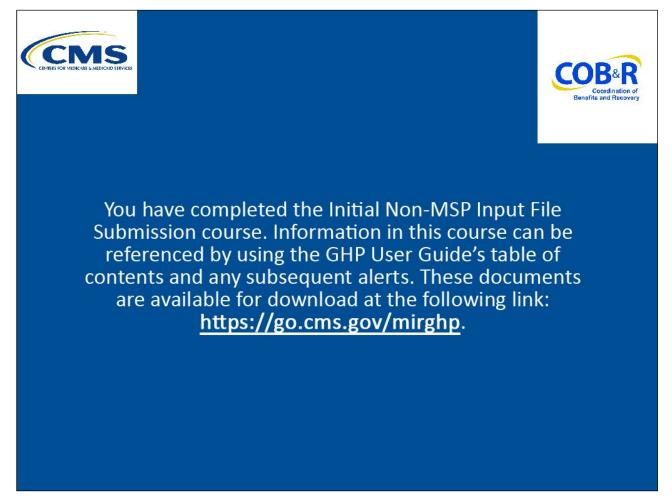
Slide 9 of 11 - Course Summary



Slide notes

The Initial Non-MSP Input File module provided information on what must be reported on the initial Non-MSP Input File, periods of coverage, Effective and Termination Dates, as well as the Non-MSP Input File Formats.

Slide 10 of 11 - Conclusion



Slide notes

You have completed the Initial Non-MSP Input File Submission course. Information in this course can be referenced by using the GHP User Guide's table of contents and any subsequent alerts.

These documents are available for download at the following link: <u>CMS GHP Section 111.</u>

Slide 11 of 11 - Survey



Slide notes

If you have any questions or feedback on this material, please go the following URL: Training Survey.