IMPROVING COMMUNICATION ACCESS FOR INDIVIDUALS WHO ARE BLIND OR HAVE LOW VISION







INTRODUCTION

Over 7 million adults in the United States (2.4 percent) and almost 8 percent of Medicare beneficiaries are blind or have low vision. ^{1,2} Most of these individuals were not born blind but lost their vision because of injury or disease. For example, diabetic retinopathy is among the leading causes of blindness among adults. ^{3,4} As the population ages, it is expected that age-related eye disease will further increase both the number of and average age of individuals who are blind or have low vision. ⁵

Research indicates that adults who are blind or have low vision are "substantially more likely to report poor, fair, or worsening health" when compared with adults who are not blind. Barriers related to written communication are ultimately associated with lower quality of care and poor health outcomes. For many people who are blind or have low vision, effective communication in health care settings may require the provision of auxiliary aids and services, such as materials provided in braille, audio, large print, or accessible electronic formats.

One way health care organizations can help their staff members provide high-quality care when they are serving a patient who is blind or has low vision is to plan how they will provide effective communication and document their approaches in a comprehensive communication access plan. This resource describes how providers can assess their practices, develop such plans, and be prepared to implement accessible services, and suggests ways to improve the provision of health care to people with these types of disabilities.



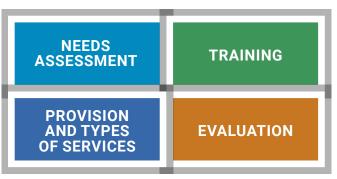
This resource starts with an introduction to the importance of effective communication. The rest of the resource describes the different elements needed to meet the communication needs of the individuals they serve. As organizations go through the planning process, they can consider the elements discussed in this resource in the context

of their organization- and population-specific needs. This resource is not intended to provide information about legal requirements nor give legal advice. Statements that an organization should do or should not do something simply refers to what organizations can do to plan for the most effective communication with patients and others.*



HOW DOES AN ORGANIZATION PLAN TO IMPROVE COMMUNICATION?

To plan to serve those with different communication needs, an organization may consider the following steps. Planning efforts should be tailored to the individual organization and typically include:



Through the needs assessment, organizations can begin to understand what types of needs their patients have. Active planning can help an organization be better prepared to effectively meet the communication needs of their patients. Further, periodically updating plans can also help ensure organizations make the provision of auxiliary aids and services part of standard operating procedure and, ultimately, better meet the communication needs of all patients.

WHAT TYPE OF COMMUNICATION ACCESS PLAN DOES THIS RESOURCE COVER?

This resource focuses on the development of a communication access plan to support the needs of people who are blind or have low vision. While this document mostly focuses on the needs of patients themselves who are blind or have low vision, other individuals involved in the provision of care (such as parents or children of a patient) may also require aids or services for effective communication. It is important to note that communication access plans can be beneficial to any person who needs aids or services for effective communication.

To support providers in their efforts to meet the needs of their diverse patients, the Centers for Medicare & Medicaid Services Office of Minority Health (CMS OMH) has developed two other related resources — Improving Communication Access for Individuals who are Deaf or Hard of Hearing and a Guide to Developing a Language Access Plan. An organization may choose to develop three distinct plans to meet the diverse needs of individuals in these populations

or instead choose to develop a single comprehensive plan that combines content related to each group.

WHY PLAN FOR EFFECTIVE COMMUNICATION?

Vision loss can cause communication barriers, ultimately leading to adverse consequences for a patient's health and well-being.

Communication access plans are based on the awareness that people may have problems with vision and that there are ways to accommodate their vision needs to ensure effective communication. This often depends on the length, complexity, nature, and importance of the communication. Planning can prompt an organization to thoughtfully assess many different elements related to ensuring effective communication with individuals who are blind or have low vision that they may not have otherwise considered.

This resource uses a variety of terms to describe vision loss and blindness and to capture a range of vision capacity and need for communication services. Unless referencing terms used in a specific citation, this resource uses the phrase "blind or low vision" throughout.







WHICH ORGANIZATIONS WOULD BENEFIT FROM HAVING A COMMUNICATION ACCESS PLAN?

An organization might want to plan for communication access if it serves individuals who may need *auxiliary aids and services* or *reasonable accommodations* for effective

communication:

• Auxiliary aids and services are equipment, services, and other methods of making visually delivered materials available to people who are blind or have low vision (or making aurally delivered information available to people who are deaf or hard of hearing).

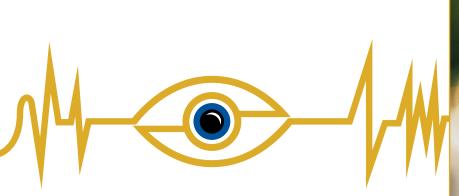


 A reasonable accommodation is any reasonable change in the way that a health care entity provides services or in the way that it requires individuals to do things. Some people who are blind or have low vision need reasonable accommodations instead of, or in addition to, auxiliary aids and services in order to have an equal opportunity to participate in and benefit from health care programs. To ensure effective communication with individuals who are blind or have low vision, an organization might need to provide auxiliary aids and services or reasonable accommodations,


such as:

- Audio recordings
- Materials and displays in braille
- Large print materials
- Screen readers
- Allowing a flexible appointment time to accommodate an individual being driven to appointments by someone else whose availability to drive is unpredictable
- Letting someone other than the patient sign a form as proxy for an individual who is blind or has low vision

The following sections discuss ways organizations can develop a communication access plan and actively plan to provide effective communication.



Assessing the community's needs allows for better care planning and population health management.




HOW TO DEVELOP A COMMUNICATION ACCESS PLAN

Organizations can work through the following steps to better support their patients who are blind or have low vision. As organizations work through each step, they can document how they will provide effective communication in their communication access plans.

One significant step toward improving communication is to assign an existing

employee or hire a new employee to serve as a disability rights advocate or disability accommodations coordinator. This person could be responsible for overseeing compliance with federal disability rights laws, as well as overseeing and helping plan for the provision of reasonable accommodations and auxiliary aids and services for people with disabilities, including those who are blind or have low vision.



NEEDS ASSESSMENT

While the format of communication action plans can vary, the first section of an effective plan normally details a organization's needs assessment. This section describes the needs of current and prospective health care patients who are blind or have low vision; their "companions," which includes family members and others involved in the individual's care; and members of the public who are blind or have low vision. The needs assessment can explore the number of individuals with communication needs in the service area, as well as the extent of their needs for services (including where they interact with a given entity). Organizations can consider establishing a reliable data collection process or analyzing existing sources of data to better understand the community's needs. Assessing the community's needs allows for better care planning and population health management. Organizations in the community that work with people who are blind or have low vision may help inform the needs assessment.

NUMBER OF PEOPLE WITH COMMUNICATION NEEDS

Organizations can start by identifying the number of people they currently serve who are blind or have low vision, as well as how many they are likely to serve. A health care organization may be able to analyze internal data sources—such as call center information, data collected by navigators, and electronic health records—to understand how many people who are blind or have low vision already interact with the organization. Knowing the number of people who are blind or have low vision in a service area can give an organization a general sense of how many people may need some sort of auxiliary aid or service or accommodation for effective communication. However, organizations must still take steps to provide effective communication to each individual who is blind or has low vision:

THE DEAF-BLIND COMMUNITY



Deaf-blindness is a condition in which the combination of hearing and visual losses can result in altered communication, developmental, and educational needs. Additionally, individuals with deaf-blindness may experience a wide range of sensory impairments. In the United States alone, approximately 35,000 to 40,000 individuals are deaf-blind.

Communicating with people who are deaf-blind can require additional services and accommodations. Any organization interfacing with this community should ensure that services unique to this population exist, beyond the accommodations for the deaf and the blind.

Source: Miles, B. *Overview on deaf-blindness*. DB-LINK, National Information Clearinghouse on Children Who Are Deaf-Blind. (2008. Available at: https://www.nationaldb.org/info-center/overview-factsheet/) Accessed July 27, 2020.

organizations cannot tell what an individual will specifically need by understanding the number of people with needs in a service area.

VARIATION OF NEED WITHIN A DIVERSE POPULATION

People who are blind or have low vision have varying degrees of residual vision. This variation in residual vision, as well as the variation in the types of assistive devices different people use, can affect the types of services that are most likely to ensure effective communication. For example, an individual with a "visual impairment" (i.e., a functional limitation of the eye[s] or visual system)¹⁰ who has low or blurred vision may need large-print and high-contrast materials, whereas a person who is completely blind may need materials in braille.

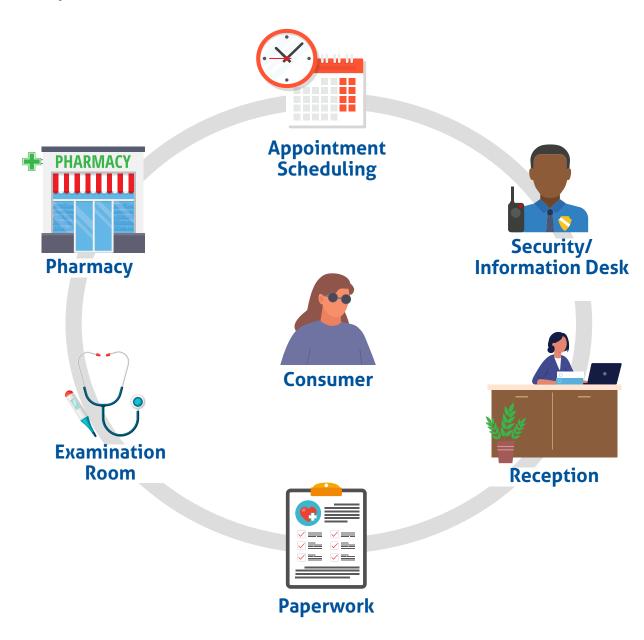
Notably, even individuals with the same visual limitations might require different auxiliary aids and services or reasonable accommodations for effective communication. Finally, because a patient's need for auxiliary aids and services or reasonable accommodations might not be apparent to staff, it is important to have a plan for how to help individuals regardless of whether staff can observe a disability.

POINTS OF CONTACT

People who are blind or have low vision might require different types of auxiliary aids and services depending on where and how they interact with different staff across an organization. Considering the various points of contact at which a patient, companion, or member of the public is most likely to interact with providers and other staff can help organizations identify where auxiliary aids and

services or reasonable accommodations may be needed. Each of these points of contact provide an opportunity for staff to make individualized determination of needs by asking patients if they need auxiliary aids and services or accommodations, and if so, what they need. The figure illustrates common points of contact, which include appointment scheduling, security, reception desks, paperwork, examination rooms and pharmacies.

At each point of contact, organizations can think about what barriers an individual who is blind or has low vision might experience and what auxiliary aids and services or reasonable accommodations could help address those barriers. Organizations can also consider how to train their employees on the types of auxiliary aids and services that are available and how they can be used to facilitate effective communication. Once this information is considered, organizations can then include specific details in their communication access plans about how employees will be able to access and provide specific auxiliary aids and services or reasonable accommodations at specific points of contact. Details on the specific points of contact are discussed in the following sections.





APPOINTMENT SCHEDULING

The scheduling process can provide an opportunity to collect data on patient needs. Staff can ask all patients whether auxiliary aids and services or reasonable accommodations will be needed for an appointment, and if so, what will be needed. The information captured during the scheduling process can be documented in the patient's medical record and verified for accuracy when the patient checks in so the provider can use it.



SECURITY/ INFORMATION DESK

Security and information desks are often a first point of contact for a patient who is having difficulty navigating a health care facility. A communication access plan might describe how security guards and those who staff information desks will identify that an individual might need auxiliary aids and set types of aids and services are available, and where to find them. For example, the organization

services, what types of aids and services are available, and where to find them. For example, the organization might make available a large-print or tactile map of the facility. Additionally, these individuals will need to understand that service animals are allowed in a health care facility, even when other animals are not.



RECEPTION

The reception area at a provider's office is also often a first point of contact. Communication access plans can include information for front desk or reception staff, such as the availability of written and educational materials in alternative formats, and policies or information about how the check-in process might need to change to accommodate a person who is blind or has low vision.



PAPERWORK

Individuals who are blind or have low vision might need assistance in reading or completing forms, such as signing in for appointments, applying for insurance, reading educational information, or signing discharge paperwork. The communication access plan can specify what types of documents

will be available in alternative formats or be read aloud. It is important to note that reading a form aloud in a public space may pose privacy concerns, particularly when an individual is expected to provide answers verbally. The communication access plan can explain whether there is a specific private or semi-private location where forms can be completed with assistance and who will provide the assistance. For example, the plan might specify that a medical assistant or nurse reads the forms aloud in an examination room and helps the patient fill them out as part of the check-in process, or it might specify other types of assistance. The communication access plan can also identify the type and location of the auxiliary aids and services or accommodations available.



EXAMINATION ROOM

In an examination room, health care providers will need to know about the types of auxiliary aids and services and reasonable accommodations available and how to use them to facilitate effective communication. In an examination room, providers can announce themselves as they enter the

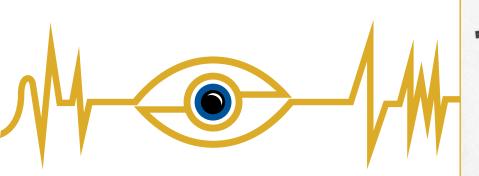
room and verbally describe their processes for providing care to help increase comfort and quality of care.



PHARMACY

Once an examination is completed, patients are often directed to a pharmacy to fill a prescription. At the pharmacy, an individual who is blind or has low vision may need non-visual cues, including an audible indicator that a prescription is ready for pickup and instructions about how to take the

prescribed medication. Pharmacists may need to give instructions orally, and labels might need to be printed in braille or provided in an alternative format. 11



The auxiliary aids and services needed for effective communication vary among people who are blind or have low vision.

Having trouble reading this brochure?

Ask us for a version in:

- ▶ Braille
- Audio tape or CD
- Large print

PROVISIONS AND TYPES OF AVAILABLE SERVICES

The second section of an organization's communication access plan will typically consider individuals' varied needs while identifying the services it will provide to meet those needs in both outpatient and inpatient settings. 12 This section typically includes details about what is available, as well as when and how auxiliary aids and services or reasonable accommodations will be provided. This section

of a communication access plan may also include information about how and where the organization will notify the people it serves about the availability of services. Organizations can consider including information about the availability of services in a range of accessible formats at the same points of contact that are identified during their needs assessment.

The auxiliary aids and services needed for effective communication vary among people who are blind or have low vision. As noted in the previous section, an individualized determination of need is necessary and can be conducted at various points of contact. For example, the majority of people who are blind or have low vision do not use braille. In a communication access plan, organizations may encourage staff to ask patients how they prefer to receive information.¹³ Additionally, not all people who would benefit from auxiliary aids and services or reasonable accommodations have an obvious need—some disabilities are hidden. To help address less visible needs, organizations can proactively consider asking about specific needs at various access points. Further, individuals might have multiple disabilities, which might affect the types of auxiliary aids or reasonable accommodations they would need.

To ensure effective communication, an organization might address the following in a plan:

- Which materials to provide in braille, large print, or other alternative formats. These could include but are not limited to, enrollment paperwork, patient education materials, after-care summaries, paper prescriptions, prescription labels¹⁴ or instructions on how to take a medication, and receipts for payment.
- What type of accessible signage to produce, whether tactile (using braille or raised text) or high-contrast.
- What steps to take to produce materials in alternative formats, such as specific information about who decides which materials will be converted into alternative formats, who is responsible for converting

- them, and the contact information for a vendor who can produce the materials (e.g., in braille).
- If producing large print materials, what constitutes large print (typically considered as 18-point or larger sans serif font) or resources to consider, such as the <u>Best Practices and</u> <u>Guidelines for Large Print</u>, published by the American Council of the Blind.
- Whether or not to provide certain materials, such as enrollment paperwork, in an electronic format accessible through a screen reader.
 More information on electronic formats is included in the box Navigating Online Content.
- At what points and how to use verbal cues to more effectively communicate with patients who are blind. Different aspects related to verbalizing is discussed in more detail below.



ALTERNATIVE APPROACHES FOR PEOPLE WHO ARE DEAF-BLIND



Individuals who are deaf-blind are likely to need additional and different services than those who are blind and rely on auditory cues. While braille and tactile text may be used, other services may be appropriate as well:

- Hand-over-hand interpreters place the listener's hands lightly on the back of the signer's own hand and use a modified version of the local sign language.
- Tactile fingerspelling interpreters manually spell out words and may use different manual alphabets (e.g., American Sign Language).
- Tracking interpreters place their own hands on the signers' to help them track the signs visually (because the listener typically has a limited field of vision).
- Brailtalk tactile communicators contain braille and raised numbers and letters.

Source: American Foundation for the Blind. <u>ADA Checklist: Health Care Facilities and Service Providers: Ensuring Access to Services and Facilities by Patients Who Are Blind, Deaf-Blind, or Visually Impaired.</u> Accessed April 1, 2020.

VERBALIZING

People who are blind or have low vision may rely on verbalized instructions or directions for effective communication at different points of a patient visit. Options for organizations are described below.

- Assist patients with written documents or paperwork. Reception staff may be asked to read aloud written materials, such as checkin paperwork. When aiding a patient with sensitive paperwork or written documents, it is important to maintain the patient's privacy. For example, an organization may have staff ask whether an individual needs assistance and if so, in a private setting, read a document aloud to the patient or assist with filling out forms.¹²
- Identify oneself verbally upon entering a room. During most health care visits, a patient interacts with multiple providers,
- including medical assistants, nurses, and doctors. A communication access plan can describe how providers and staff will verbally identify themselves when they enter a room. For instance, providers can initiate introductions by addressing the patient by name. Staff can consider verbally identifying themselves to all patients with their name, title, and role (e.g., "Hi, I'm Wanda, the medical assistant. I'm going to be taking your vitals and asking you some questions about the purpose of your visit before Dr. Long comes in for your examination.") This approach can be particularly helpful for facilitating communication between a provider and a person with a hidden disability (e.g., someone who may not "look" blind).
- Ask for consent before physical touch during an examination. Not only is consent an important part of any physical examination, but people who are blind or have low vision,

particularly women, are significantly more likely to have been victims of a violent crime or sexual assault than people without disabilities. Providers can take care by verbalizing their actions in addition to thoroughly obtaining consent (e.g., by asking, "Is there anything in your history that makes seeing a practitioner or having a physical examination difficult?") and practicing traumainformed care when necessary to encourage empathetic and understanding actions.

- Take a medical history orally. Often a nurse or medical assistant will discuss a patient's medical history and reason for the visit. The communication access plan can explain how staff will collect this type of information—audibly, clearly, and privately to facilitate the interaction between patient and provider.
- Provide other auditory cues as needed.
 Additional types of auditory cues may be needed to facilitate effective communication for people who are blind or have low vision.

 For example, at the reception desk, the staff can audibly indicate the return of a credit card at patient check-out rather than simply putting the card on a counter and expecting the patient to see where it has been placed.

- In developing a communication access plan, organizations can consider the need for other types of auditory cues and describe how they will provide them if needed. Organization staff may need to provide specific and clear verbal directions to assist a patient who is blind or has low vision in navigating through a facility or even within a room. For example, staff might be instructed to say, "To find the cardiac rehabilitation unit, go to the end of this corridor and turn left, and it is the fifth room on your right." 12
- Sighted/human guide techniques. A sighted person can serve as a guide for a person who is blind or has low-vision as they work to navigate to an examination room or throughout another part of a patient visit. In this approach, the patient holds the guide's arm lightly above the elbow, which allows the patient to be guided where they need to go. An individual may not want or need this type of assistance, but including information in the communication access plan about the basic principles behind this technique may help better prepare an organization's staff in the event that a patient requests such assistance.

NAVIGATING ONLINE CONTENT



For people who have low vision or are blind, navigating the internet and electronic elements of a patient's experience, such as patient portals, online pharmacies, and websites, can be challenging or impossible if that content is not accessible and/or not compatible with assistive technology. Creating accessible online content is important, as is working to make websites and all information presented on them accessible.

Organizations can ensure that websites are compatible with screen readers, common software programs that allow users who are blind or have low vision to read the text displayed on the screen with an audio speech synthesizer or braille display.

Organizations can also provide image descriptions or alternative text online for people using screen readers.

TRAINING

The communication access plan can spell out how the organization will train staff on its policies and procedures for providing auxiliary aids and services or reasonable accommodations for people who are blind or have low vision, including which staff members will be trained and how often.

Staff training is important, not only so that people feel supported throughout their experience at a health care facility, but also so that those working at the organization understand how best to support people with varying levels of vision, including those with

Organizations can consider a variety of training topics, such as:

- Policies and procedures for providing auxiliary aids and services
- Respectful and effective communication with people who are blind or have low vision and their companions
- Service animals, including recognizing a service animal, questions that can and cannot be asked about that animal, respectful interaction with service animals, and location of pet relief areas
- Navigation of hospital stations, inpatient rooms, auxiliary aids and services, and discharge during an inpatient stay
- Collection of data on patients' communication needs and preferences

obvious blindness and those with a hidden disability. Additionally, staff training can help ensure that all patients are respected and provided with the required supports and services necessary for effective communication.

Many organizations include training about communication services as part of their onboarding process for new employees. It is also important that all staff members periodically receive refresher trainings (e.g., once a year), because policies, processes, and resources are often revised to meet evolving needs.

Staff training can contribute to goals such as the following:

- Providing education about how to communicate effectively with people who are blind or have low vision
- Incorporating federal disability laws and their requirements into new employee training
- Adopting a standard method to document whether a patient is blind or has low vision, whether they have communication needs, and the preferred mode of communication for each patient
- Routinely documenting, in a standard manner, the request for and presence of an interpreter during a medical visit, as well as any refusal of an interpreter
- Developing benchmarks for access to high-quality care for people who are blind or have low vision

EVALUATION

The communication access plan typically includes information on monitoring and continuous quality improvement. An organization will want to periodically evaluate and monitor its communication access plan so that it continues to help the organization serve people who are blind or have low vision effectively. This section can describe when and how an organization will monitor and update its plan, policies, and procedures to meet the needs of patients and the organization.

Some ways an organization can collect and monitor data for continuous quality improvement purposes include:

- Monitoring the organization's responses to complaints or suggestions by people who are blind or have low vision, including stratifying information by race, ethnicity, and other demographics to consider the role of intersectionality
- Assessing the organization's communication services to monitor quality
- Keeping track of which types of services are used throughout the organization and understanding the circumstances under which they are used

- Tracking how often the auxiliary aids and services are provided when requested (regardless of need) or when they are needed (with or without patient request)
- Talking to staff across the organization about use of auxiliary aids and services or reasonable accommodations, suggestions for improvements, and whether these services meet patients' needs
- Collecting feedback from patients who are blind or have low vision to better understand their experiences accessing health care and communication services at the organization
- Using the information collected throughout each of the steps to continuously monitor and update the organization's efforts toward providing high-quality care for people who are blind or have low vision

The information gathered can be used to craft or update policies and procedures to more accurately reflect the needs and demographics of those whom the organization serves who are blind and have low vision.







CONCLUSION

Without appropriate auxiliary aids and services or reasonable accommodations, it can be difficult to communicate effectively with people who are blind or have low vision. Ultimately, as organizations work to ensure effective communication with all patients, a communication access plan can facilitate the

provision of communication assistance services and care to people who are blind or have low vision. Thinking through the sections described in this resource can help an organization as it works toward the goal of providing high-quality, equitable care for its patients.

CMS Office of Minority Health offers Health Equity Technical Assistance for health care organizations that are working to advance health equity.

For help improving communication access, email the Health Equity Technical Assistance Program at health-equityTA@cms.hhs.gov and visit our website: go.cms.gov/OMH.

SELECTED RESOURCES

BACKGROUND

HHS Office for Civil Rights. Example of a Policy and Procedure for Providing Auxiliary Aids and Services for Persons with Disabilities

CHECKLISTS AND TOOLKITS

American Foundation for the Blind. ADA
Checklist: Health Care Facilities and Service
Providers: Ensuring Access to Services and
Facilities by Patients Who Are Blind, Deaf-Blind,
or Visually Impaired

Walter Reed National Military Medical Center's Vision Center of Excellence. <u>Caring for Patients</u> Who Are Blind or Visually Impaired: A Fact Sheet <u>for the Outpatient Care Team</u>

L.A. Care Health Plan. Better Communication, Better Care: <u>A Provider Toolkit for Serving</u> <u>Diverse Populations</u>

Perkins School for the Blind. <u>How to Write Alt Text and Image Descriptions for the Visually Impaired</u>

SERVICE ANIMALS

Americans with Disabilities Act National Network. Fact Sheet: Service Animals

The Equal Rights Center. <u>Assistance Animal</u>
<u>Users' Public Accommodations and Fair Housing</u>
Toolkit

- ¹ Erickson W, Lee C, von Schrader S. 2017 Disability Status Report: United States. Ithaca, NY: Cornell University Yang-Tan Institute on Employment and Disability; 2019. Available at: https://www.disabilitystatistics.org/StatusReports/2017-PDF/2017-StatusReport_US.pdf. Accessed April 1, 2020.
- ² Centers for Medicare & Medicaid Services Office of Minority Health. *Understanding Communication* and Language Needs of Medicare Beneficiaries. April 2017. Available at: https://www.cms.gov/About-CMS/Agency-Information/OMH/Downloads/Issue-Briefs-Understanding-Communication-and-Language-Needs-of-Medicare-Beneficiaries.pdf. Accessed April 1, 2020.
- ³ Centers for Disease Control and Prevention, Vision Health Initiative. *Common Eye Disorders*. Available at https://www.cdc.gov/visionhealth/basics/ced/index.html. Accessed April 7, 2020.
- ⁴ National Institutes of Health, National Eye Institute. *Diabetic retinopathy*. Available at: https://nei.nih.gov/health/diabetic/retinopathy. Accessed April 1, 2020.
- ⁵ Orrico KB. Caring for visually impaired patients. J Am Pharm Assoc. 2003;53(3):e142–e150. doi:10.1331/JAPhA.2013.13514.
- ⁶ Capella-McDonnall M. The need for health promotion for adults who are visually impaired. *J Vis Impair Blind*. 2007;101(3):133–145. doi:10.1177/0145482X0710100302.
- West SK, Rubin GS, Broman AT, Muñoz B, Bandeen-Roche K, Turano K. How does visual impairment affect performance on tasks of everyday life? The SEE Project. Salisbury Eye Evaluation. *Arch Opthalmol.* 2002;120(6):774–780.
- ⁸ Cupples ME, Hart PM, Johnston A, Jackson AJ. Improving healthcare access for people with visual impairment and blindness. *BMJ*. 2012;344:e542. doi:10.1136/bmj.e542.
- ⁹ U.S. Environmental Protection Agency. *Reasonable accommodation*. Available at: https://www.epa.gov/ocr/reasonable-accommodation#%23localcoordinators. Accessed April 1, 2020.

- American Optometric Association. Care of the Patient with Visual Impairment (Low Vision Rehabilitation). Optometric Clinical Practice Guideline. 2007. Available at: https://www.aoa.org/practice/clinical-guidelines/clinical-practice-guidelines?sso=y. Accessed January 29, 2024.
- ¹¹ VisionAware. Labeling techniques for medications. Available at: https://visionaware.org/for-seniors/health-and-aging/managing-your-medication/labeling-techniques/. Accessed April 1, 2020.
- ¹² American Foundation for the Blind. ADA Checklist: Health Care Facilities and Service Providers: Ensuring Access to Services and Facilities by Patients Who Are Blind, Deaf-Blind, or Visually Impaired. Available at https://www.afb.org/blindness-and-low-vision/ your-rights/advocacy-resources/ada-checklisthealth-care-facilities-and. Accessed April 1, 2020.
- Walter Reed National Medical Center, Vision Center of Excellence. Caring for Patients Who Are Blind or Visually Impaired: A Fact Sheet for the Outpatient Care Team. Revised November 3, 2014. Available at https://health.mil/Reference-Center/Fact-Sheets/2015/01/28/Caring-for-Patients-Who-Are-Blind-or-Visually-Impaired-Outpatient. Accessed April 1, 2020.
- Pharmacy Times. Best practice guidelines for prescription labels for the visually impaired. Available at: https://www.pharmacytimes.com/view/best-practice-guidelines-for-prescription-labels-for-the-visually-impaired. Accessed January 29, 2024.
- ¹⁵ Rape, Abuse & Incest National Network. Sexual abuse of people with disabilities. Available at: https://www.rainn.org/articles/sexual-abuse-people-disabilities. Accessed April 1, 2020.
- Wisconsin Department of Health Services. OBVI: Sighted Guide Techniques. Available at https://www.dhs.wisconsin.gov/obvi/adjustment/sightedguidetech.htm

